

DAILY BULLION REPORT

5 Oct 2023

- BULLDEX
- GOLD
- SILVER



Kedia Stocks & Commodities Research Pvt. Ltd.







BULLDEX SNAPSHOT

Commodity	Expiry	Open	High	Low	Close	% Change
MCXBULLDEX	25-Oct-23	14990.00	15085.00	14885.00	14920.00	-0.55
MCXBULLDEX	24-Nov-23	0.00	0.00	0.00	15018.00	-0.28

BULLION SNAPSHOT

Commodity	Expiry	Open	High	Low	Close	% Change
GOLD	5-Dec-23	56853.00	57017.00	56690.00	56721.00	-0.36
GOLD	5-Feb-24	57277.00	57450.00	57160.00	57283.00	-0.24
GOLDMINI	3-Nov-23	56617.00	56755.00	56450.00	56507.00	-0.36
GOLDMINI	5-Dec-23	56963.00	57113.00	56809.00	56841.00	-0.35
SILVER	5-Dec-23	67024.00	67991.00	66440.00	66885.00	-0.76
SILVER	5-Mar-24	68519.00	69309.00	67908.00	68306.00	-0.78
SILVERMINI	30-Nov-23	67250.00	68048.00	66630.00	67036.00	5.14
SILVERMINI	29-Feb-24	68700.00	69570.00	68159.00	68554.00	7.57

OPEN INTEREST SNAPSHOT

Commodity	Expiry	% Change	% Oi Change	Oi Status
MCXBULLDEX	25-Oct-23	-0.55	7.11	Fresh Selling
MCXBULLDEX	24-Nov-23	-0.28	0.00	Long Liquidation
GOLD	5-Dec-23	-0.36	1.86	Fresh Selling
GOLD	5-Feb-24	-0.24	38.00	Fresh Selling
GOLDMINI	3-Nov-23	-0.36	5.50	Fresh Selling
GOLDMINI	5-Dec-23	-0.35	9.23	Fresh Selling
SILVER	5-Dec-23	-0.76	8.28	Fresh Selling
SILVER	5-Mar-24	-0.78	1.10	Fresh Selling
SILVERMINI	30-Nov-23	-0.73	5.14	Fresh Selling
SILVERMINI	29-Feb-24	-0.73	7.57	Fresh Selling

INTERNATIONAL BULLION SNAPSHOT

Commodity	Open	High	Low	Close	% Change
Gold \$	1823.39	1830.68	1816.68	1822.59	0.21
Silver \$	21.21	21.40	20.69	21.05	-0.06

RATIOS

Ratio	Price	Ratio	Price	Ratio	Price
Gold / Silver Ratio	84.80	Silver / Crudeoil Ratio	9.47	Gold / Copper Ratio	81.09
Gold / Crudeoil Ratio	8.03	Silver / Copper Ratio	95.62	Crudeoil / Copper Ratio	10.10

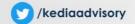
Disclaimer: http://bit.ly/2ziDavw



Page No. 2













Important levels for Jewellery/Bullion Dealers



Booking Price for Sellers	Booking Price for Buyers
57031.00	56411.00
57241.00	56201.00



Booking Price for Sellers	Booking Price for Buyers
67605.00	66165.00
68365.00	65405.00



Booking Price for Sellers	Booking Price for Buyers
83.42	83.06
83.64	82.84



Booking Price for Sellers	Booking Price for Buyers		
1835.40	1810.10		
1848.30	1797.20		



Booking Price for Sellers	Booking Price for Buyers		
21.46	20.64		
21.77	20.33		

Click here for download Kedia Advisory Special Research Reports


















Disclaimer: http://bit.ly/2ziDavw











Technical Snapshot



BUY GOLD DEC @ 56700 SL 56500 TGT 57000-57200. MCX

Observations

Gold trading range for the day is 56485-57135.

Gold fell as ISM Services PMI meets expectations in September

Fed's Powell: Economy still working through the impact of the pandemic

US job openings unexpectedly rise in August

China raised gold holdings by 28.927 tonnes to 2,165.474 tonnes in 2023 Aug

OI & Volume



Spread

GOLD FEB-DEC	562.00
GOLDMINI DEC-NOV	334.00

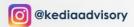
Trading Levels

Commodity	Expiry	Close	R2	R1	PP	\$1	\$2
GOLD	5-Dec-23	56721.00	57135.00	56930.00	56810.00	56605.00	56485.00
GOLD	5-Feb-24	57283.00	57590.00	57440.00	57300.00	57150.00	57010.00
GOLDMINI	3-Nov-23	56507.00	56875.00	56690.00	56570.00	56385.00	56265.00
GOLDMINI	5-Dec-23	56841.00	57225.00	57030.00	56920.00	56725.00	56615.00
Gold \$		1822.59	1837.00	1829.32	1823.00	1815.32	1809.00

Disclaimer: http://bit.ly/2ziDavw











Technical Snapshot



BUY SILVER DEC @ 66800 SL 66000 TGT 67800-68500. MCX

Observations

Silver trading range for the day is 65555-68655.

Silver dropped amid a surge in U.S. dollar and bond yields

Fed officials see rising yields on long-term U.S. Treasury debt as evidence their tight-money policies are working

U.S. Treasury Secretary Janet Yellen said she was very optimistic about the outlook for the economy

Private businesses in the US hired 89K workers in September 2023, the least since January 2021

OI & Volume



Spread

SILVER MAR-DEC	1421.00
SILVERMINI FEB-NOV	1518.00

Trading Levels

Commodity	Expiry	Close	R2	R1	PP	\$1	\$2
SILVER	5-Dec-23	66885.00	68655.00	67770.00	67105.00	66220.00	65555.00
SILVER	5-Mar-24	68306.00	69910.00	69110.00	68510.00	67710.00	67110.00
SILVERMINI	30-Nov-23	67036.00	68660.00	67850.00	67240.00	66430.00	65820.00
SILVERMINI	29-Feb-24	68554.00	70170.00	69360.00	68760.00	67950.00	67350.00
Silver \$		21.05	21.76	21.41	21.05	20.70	20.34

Disclaimer: http://bit.ly/2ziDavw











Gold dropped after activity in the U.S. service sector saw a moderate pullback in September. The U.S. economy is still dealing with the aftermath of the COVID-19 pandemic, Federal Reserve chair Jerome Powell said. U.S. job openings unexpectedly increased in August, pointing to tight labor market conditions that could compel the Federal Reserve to raise interest rates next month.

China demand robust; India buyers unimpressed by price dip - Physical gold premiums eased slightly in top consumer China, but remained elevated on high investor demand amid a broadly weaker yuan and economic worries, while lower prices in India failed to boost retail purchases. Chinese dealers charged premiums of between \$80 and \$100 an ounce over global spot prices, compared with \$60-\$130 last week. China's gold imports via Hong Kong rebounded in August from the previous month, data showed, with the issuance of fresh quotas to local banks likely to boost shipments. In Hong Kong, bullion was sold at premiums of \$2.25-\$3.25 and in Singapore at \$1.75-\$2.75. Dealers in India were charging a premium of up to \$4 an ounce over official domestic prices, up from last week's premium of \$2.

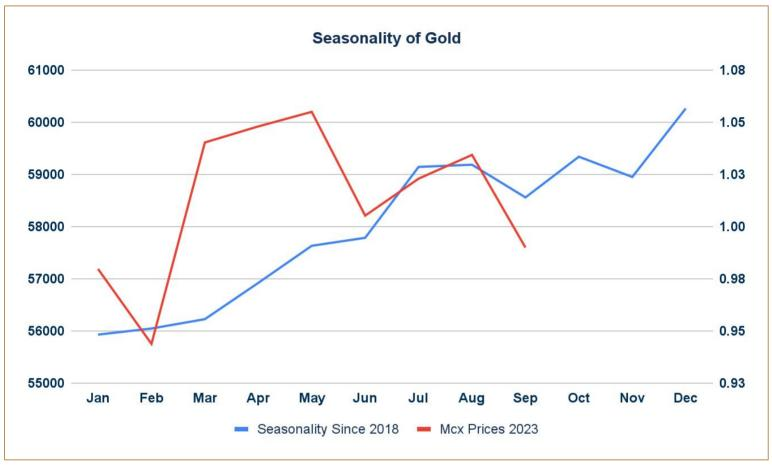
China's gold imports via Hong Kong rebounded in August from the previous month, data showed on Tuesday, with the issuance of fresh quotas to local banks likely to boost shipments into the world's top gold consumer. Net imports stood at 39.023 metric tons in August, up 51.4% from the previous month, Hong Kong Census and Statistics Department data showed. That was still below the 68.227 tons reported a year earlier. Total gold imports via Hong Kong were up 49.6% on a monthly basis at 45.237 tons, but lower than 71.855 tons in August 2022. Official data showed that the People's Bank of China extended its streak of central bank gold purchases to a tenth straight month at end-August.

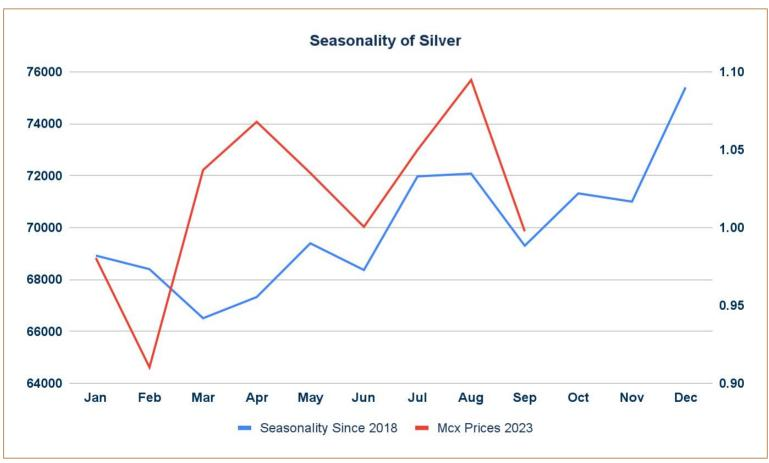
Swiss gold exports up in August due to higher shipments to India - Swiss gold exports rose by 7.3% in August from July as higher deliveries to India and China offset lower supplies to Turkey, customs data showed. Switzerland is the world's biggest bullion refining and transit hub, while China and India are the largest consumer markets with local demand sensitive to high prices and time of the season. Supplies to India, where jewellers usually make purchases for the October-November festival season, jumped by almost threefold to their highest since May, while shipments to China rose 1%, the data showed. China's physical gold premiums soared to a new high last week, amid strong demand to shore up a depreciating yuan and a lack of fresh import quotas.





Page No. 6





Disclaimer: http://bit.ly/2ziDavw

@kediaadvisory









USDINR Seasonality & Economical Data

05 Oct 2023





Date	Curr.	Data
Oct 2	EUR	Final Manufacturing PMI
Oct 2	EUR	Italian Monthly Unemployment Rate
Oct 2	EUR	Unemployment Rate
Oct 2	USD	Final Manufacturing PMI
Oct 2	USD	ISM Manufacturing PMI
Oct 2	USD	ISM Manufacturing Prices
Oct 2	USD	Construction Spending m/m
Oct 3	EUR	French Gov Budget Balance
Oct 3	USD	JOLTS Job Openings
Oct 4	EUR	Spanish Services PMI
Oct 4	EUR	German Final Services PMI
Oct 4	EUR	Final Services PMI
Oct 4	EUR	PPI m/m


Date	Curr.	Data
Oct 4	USD	Final Services PMI
Oct 4	USD	ISM Services PMI
Oct 4	USD	Factory Orders m/m
Oct 4	USD	Crude Oil Inventories
Oct 5	EUR	German Trade Balance
Oct 5	USD	Challenger Job Cuts y/y
Oct 5	USD	Unemployment Claims
Oct 5	USD	Trade Balance
Oct 5	USD	Natural Gas Storage
Oct 5	USD	FOMC Member Barr Speaks
Oct 6	EUR	German Factory Orders m/m
Oct 6	EUR	Italian Retail Sales m/m
Oct 6	USD	Average Hourly Earnings m/m

Disclaimer: http://bit.ly/2ziDavw

kediaadvisory.com









This Report is prepared and distributed by Kedia Stocks & Commodities Research Pvt Ltd. Our SEBI REGISTRATION NUMBER - INH000006156. for information purposes only. The recommendations, if any, made herein are expressions of views and/or opinions and should not be deemed or construed to be neither advice for the purpose of purchase or sale through KSCRPL nor any solicitation or offering of any investment /trading opportunity. These information/opinions/ views are not meant to serve as a professional investment guide for the readers. No action is solicited based upon the information provided herein. Recipients of this Report should rely on information/data arising out of their own investigations. Readers are advised to seek independent professional advice and arrive at an informed trading/investment decision before executing any trades or making any investments. This Report has been prepared on the basis of publicly available information, internally developed data and other sources believed by KSCRPL to be reliable. KSCRPL or its directors, employees, affiliates or representatives do not assume any responsibility for or warrant the accuracy, completeness, adequacy and reliability of such information/opinions/ views. While due care has been taken to ensure that the disclosures and opinions given are fair and reasonable, none of the directors, employees, affiliates or representatives of KSCRPL shall be liable for any direct, indirect, special, incidental, consequential, punitive or exemplary damages, including lost profits arising in any way whatsoever from the information/opinions/views contained in this Report. The possession, circulation and/or distribution of this Report may be restricted or regulated in certain jurisdictions by appropriate laws. No action has been or will be taken by KSCRPL in any jurisdiction (other than India), where any action for such purpose (s) is required. Accordingly, this Report shall not be possessed, circulated and/ or distributed in any such country or jurisdiction unless such action is in compliance with all applicable laws and regulations of such country or jurisdiction. KSCRPL requires such a recipient to inform himself about and to observe any restrictions at his own expense, without any liability to KSCRPL. Any dispute arising out of this Report shall be subject to the exclusive jurisdiction of the Courts in India.



KEDIA STOCKS & COMMODITIES RESEARCH PVT LTD

Mumbai, India

SEBI REGISTRATION NUMBER - INHO00006156

For more details, please contact: +91 93234 06035 / 96195 51022

Email: info@kediaadvisory.com

Regd.Off.: 1, 2, 3 & 4, 1st Floor, Tulip Bldg, Flower Valley Complex, Khadakpada Circle, Kalyan-(W), Mumbai-421301